





FY'09 results Emerging stronger



Quick adaptation combined with in-depth transformation

Unprecedented market conditions

- · Significant drop in demand
- Massive destocking by customers in 1H'09
- Strong recovery of Asia starting in 2Q'09

Quick adaptation with two priorities

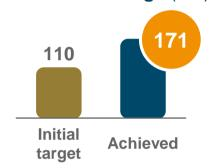
- Reinforce fixed cost savings
- Generate high cash flow

At the same time, pursuing deep transformation

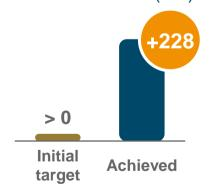
- Increased manufacturing presence in China
- Accelerated green innovation
- Acquisition of some of Dow's acrylic assets closed 25 January 2010
- 3 main restructuring initiatives launched
 - Methacrylates in Europe
 - US reorganization
 - Copolymers in Saint-Auban (Fr)

2009 achievements

Fixed cost savings (€m)



Free cash flow* (€m)



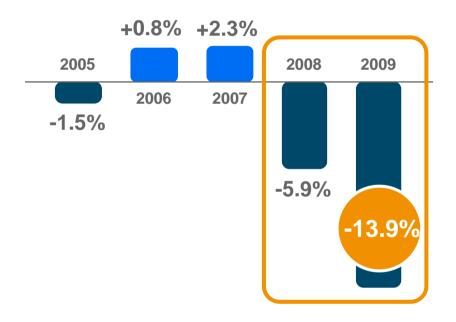


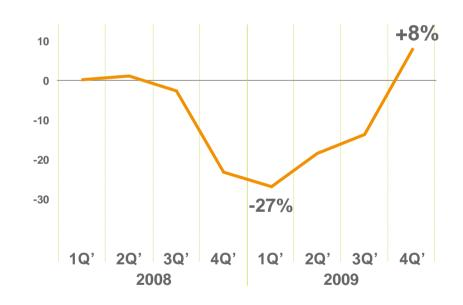


Unprecedented downturn in 2009

YoY volume development

YoY volume variation by quarter





2H'09 substantially better than 1H'09





Uneven regional situations

24%

54%

2009

sales €4.4bn

North America

Excellent financial performance despite low volumes

- Gradual volume recovery after
 1H' customer destocking
- 4Q'09 volumes significantly higher than 4Q'08 volumes
- Strong pricing resilience

Europe / France

Contrasted financial performances

- Negative results in Vinyls (~50% of European revenues)
- Impact of 1H' customer destocking on polymers
- Improved volumes but still below pre-crisis level

Asia

Strong demand recovery

- 2009 volumes > 2008
- Start-up of H₂O₂ plant in Shanghai
- New businesses in performance polymers & renewable energies

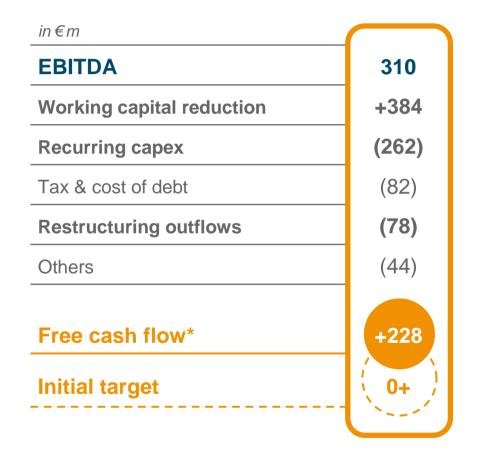
RoW

18%

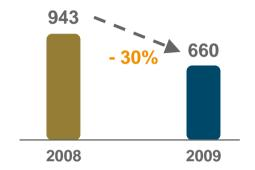




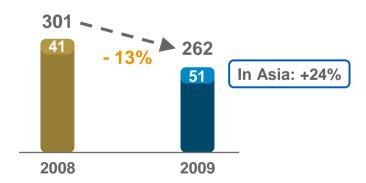
Strong cash generation



Raw materials & finished goods inventories (€m)



Recurring capex (€m)









Full year 2009 key figures

in €m (except EPS)	2008	2009	Variation
Sales	5,633	4,444	(21.1)%
EBITDA	498	310	(37.8)%
EBITDA margin	8.8%	7.0%	
Recurring operating income	250	40	(84.0)%
NR items	(53)	(109)	-
Net income (group share)	100	(172)	-
Adjusted EPS (diluted)	2.41	(0.81)	-

Positive recurring operating income

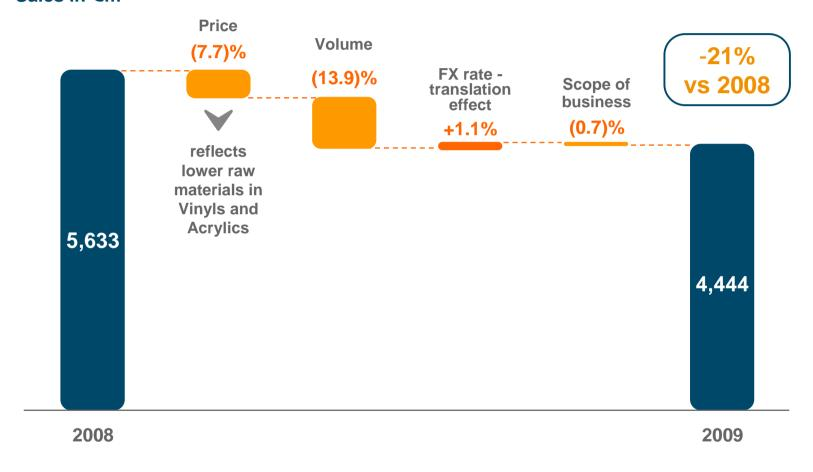






Sales analysis

Sales in €m

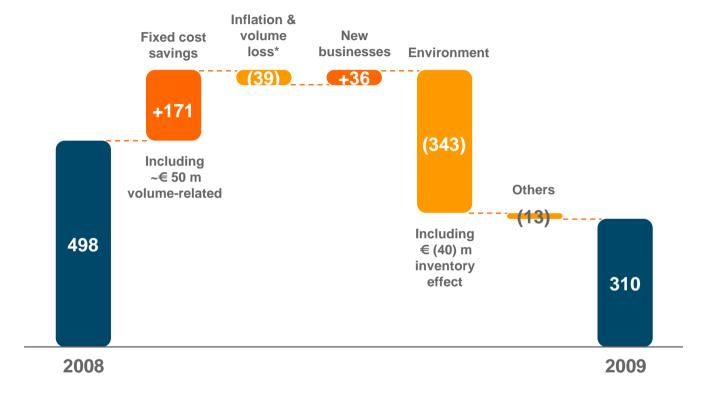






Fixed cost savings partly offset volume drop from challenging markets

EBITDA in €m





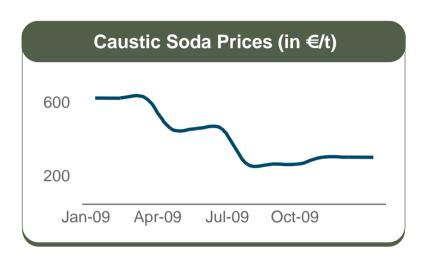




Vinyl Products Trough market conditions





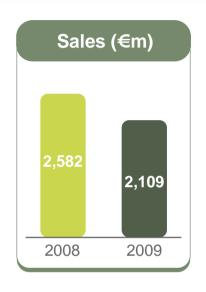


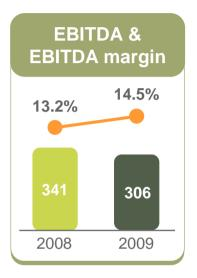
- Low level of PVC unit margins
- Caustic soda prices sharply down from peak in 1Q' to low in 3Q'
- Sharp contraction of demand in construction in Europe
- Benefits from restructuring plans in downstream PVC
- ~€70m non-core sales divested






Industrial Chemicals Record EBITDA margin since spin off





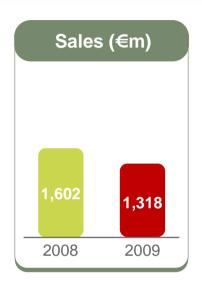
- 14.5% EBITDA margin despite very challenging macro environment
- Significant fixed cost savings
- Benefits from expansion in Asia

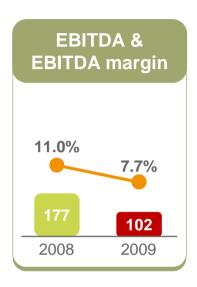
% of segment sales by BU

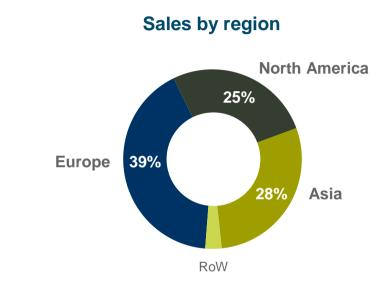




Performance Products Significant improvement in 2H'09







- -16% volumes vs 2008
- Resilience of pricing
- Fixed cost savings in Technical Polymers & Functional Additives
- Solid performance in Specialty Chemicals
- Strong business developments in renewable energies and high performance polymers



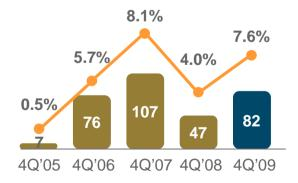


4Q'09 results Volume and EBITDA growth year-on-year

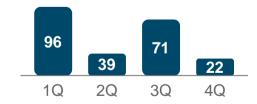
- +8% volumes and -13% price variation YoY (pricing reflects low raw material costs in Vinyls and Acrylics)
- +74% EBITDA vs 4Q'08
- Positive recurring operating income at €14m
- Positive free cash flow*

Sales (€m) 1,182 1.082 4Q'08 4Q'09

EBITDA (€m) & **EBITDA** margin



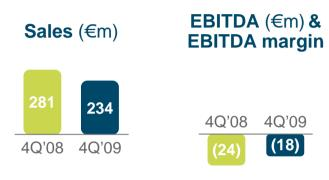
2009 quarterly FCF* (€m)





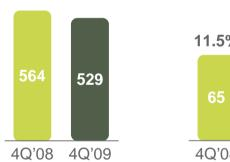


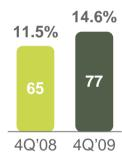
4Q'09 results by segment



Vinyl Products: adverse market conditions

- Traditional weaker seasonality in December
- Low caustic soda prices
- US PVC imports on lower ethylene and US\$

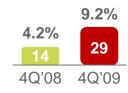




Industrial Chemicals: excellent performance

- Volumes recovery vs 4Q'08
- Benefits from productivity initiatives
- Acrylic unit margins at a low point





Performance Products: significant recovery

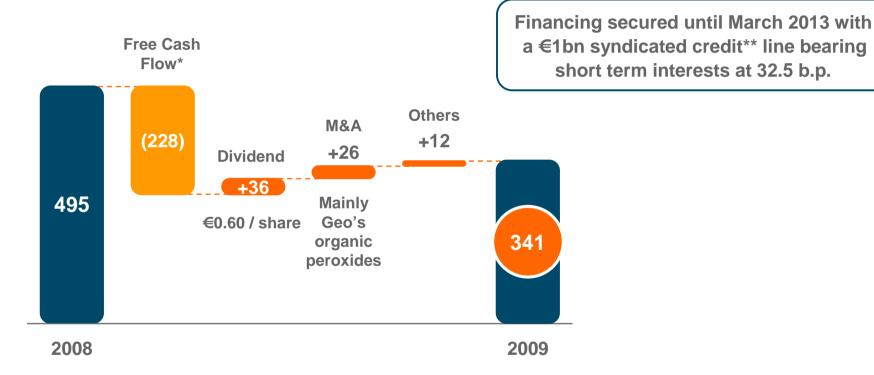
- Improved volumes
- Pricing resilience
- High fixed cost reductions





Low gearing at 19%

Net debt in €m







^{*} Free cash flow = cash flow including non-recurring items and excluding impact from M&A

^{** €1,100}m end of March 2011, €1,094m end of March2012 and €1,049m end of March 2013



Strong balance sheet

In€m	31 Dec. 2008	31 Dec. 2009
Net debt	495	341
Shareholders' equity	2,018	1,813
Net provisions	701	685
Non-current assets*	2,315	2,257
Net working capital	1,055	720
Capital employed	3,370	2,977

• Provisions include:

- €111 m restructuring
- €234 m pensions (stable amount)
- €139 m environment
- €201 m others
- €446m unrecognized deferred tax assets
- 16.2% working capital / sales vs 18.7% end 2008

Proposed dividend at €0.60/share (same level as in 2009)





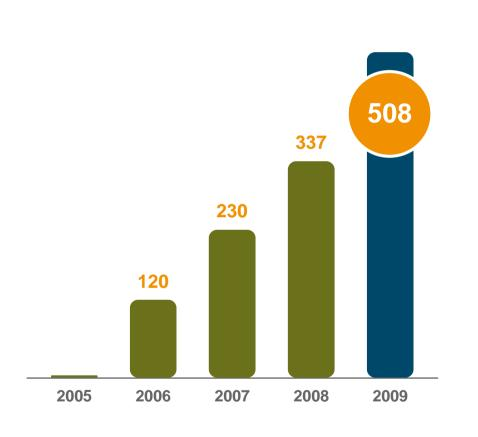


2005-2009 A reshaped Arkema

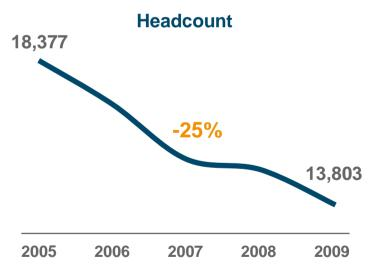


Fixed cost savings

Cumulated gross fixed cost savings since 2005 (in €m)



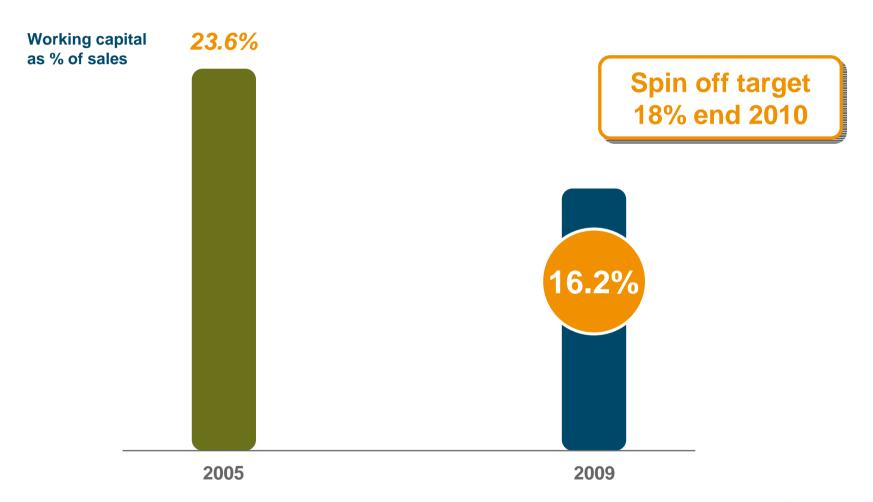
Spin off target €500m in 2010





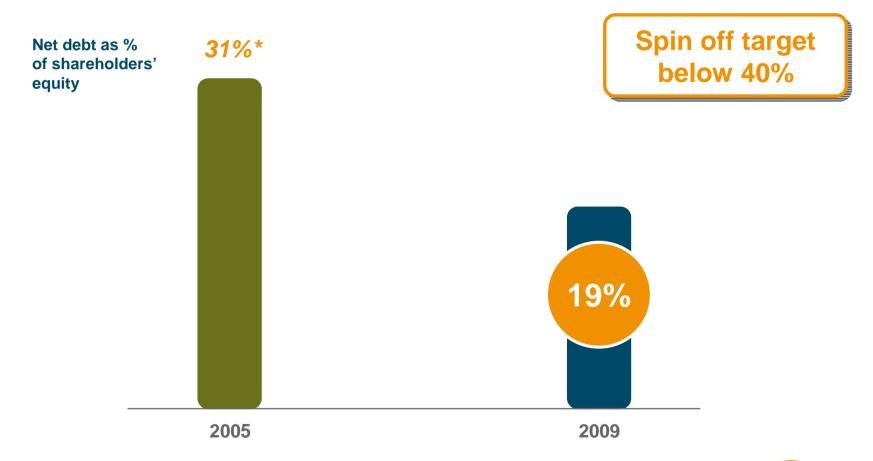


Working capital





Gearing







Portfolio management

Main acquisitions

€550m*

- Acrylic assets from Dow
- Coatex
- Organic peroxides from Geo

Spin off targets

Acquisitions: €500m to €800m sales

Divestments: €300m to €400m sales

Main divestments

€480m

- Cerexagri
- Urea Formaldehyde Resins
- Specialty amines
- Sanitary & Heating pipes





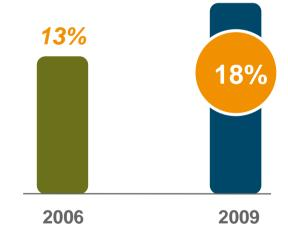
Better positioned on growing regions & products

Asia

€130m capex spent since spin off


% of total sales achieved in Asia

Spin off target 20% of sales in 2012



Innovation

Focus on sustainable development and high performance polymers









2010

Well prepared and positioned



Assumptions for 2010 environment

- More positive market trends of 4Q'09 expected to continue in 1H'10
- Contrasted view by region:
 - Strong demand in Asia
 - Some recovery in the US
 - More limited visibility in Europe
- Strong growth in renewable energies (photovoltaic, batteries...)
- Market conditions remain challenging in Vinyls at the beginning of the year
- Acrylic unit margins expected to gradually improve





Our priorities for 2010

- Maintain focus on costs and cash
 - €90m fixed cost savings versus 2009
 - Recurring capex below €300m
 - Working capital at ~16% of sales
- Integrate newly acquired acrylic assets from Dow
- Grow in Asia and in "green" markets
 - Leverage new manufacturing assets in China
 - Accelerate growth in Performance Polymers & renewable energies Polyamide Rilsan®, PVDF Kynar®, new generation of Fluorogases, molecular sieves
- Closely monitor evolution of raw material costs





2010 EBITDA significantly above 2009

What is given

- No customer destocking as in 1H'09
- Absence of negative inventory effects (€-40m in 2009)

Other factors

- €90m additional fixed cost savings (€40m net EBITDA impact)
- Business developments in Asia and from innovation (renewable energies)
- In 1H'10, negative impact from lower caustic soda prices versus average 1H'09 (Vinyls)

1H'10 seasonality

- 2Q'10 >1Q'10 (Fluorochemicals, Specialty Chemicals and coatings sector seasonality)
- 12% EBITDA margin mid-term target (in 2011 in normalized environment*)







2010-2014A new roadmap



Leverage on newly acquired acrylic assets

Attractive asset deal

- US\$ 450m sales in 2009
- US\$ 50m enterprise value
- Acquisition in low-cycle conditions

Perfect fit with Arkema's strategy in Acrylics

- Build a strong position in the US in monomers (Clear Lake)
- Develop downstream positions (polymers)

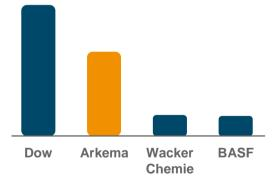
Strong potential from a global coatings approach

- Product offer including UCARTM (new "Emulsion Systems" BU), Coatex (acquired in 2007) & Kynar[®] (Arkema's Fluoropolymers)
- Close relationship with customers
- Strong brands combined with innovation
- Positive EBITDA and net income in 2010 with mid-term upside potential on volume and margin recovery

#2 in US acrylic acid Dow Arkema BASE StoHaas

Source: CMAI, SRI and company data

#2 in US coating latex



12% EBITDA margin after 3 years and 14 to 15% after 5 years





Site of Clear Lake (acrylic monomers)







Site of Saint-Charles (UCARTM acrylic polymers)







Ambition for Acrylics

Strategy

- Develop world-scale competitive monomer production sites
 - Continue to optimize in Europe
 - Strengthen presence in the Americas
 - Secure production capacities in Asia in the mid-term

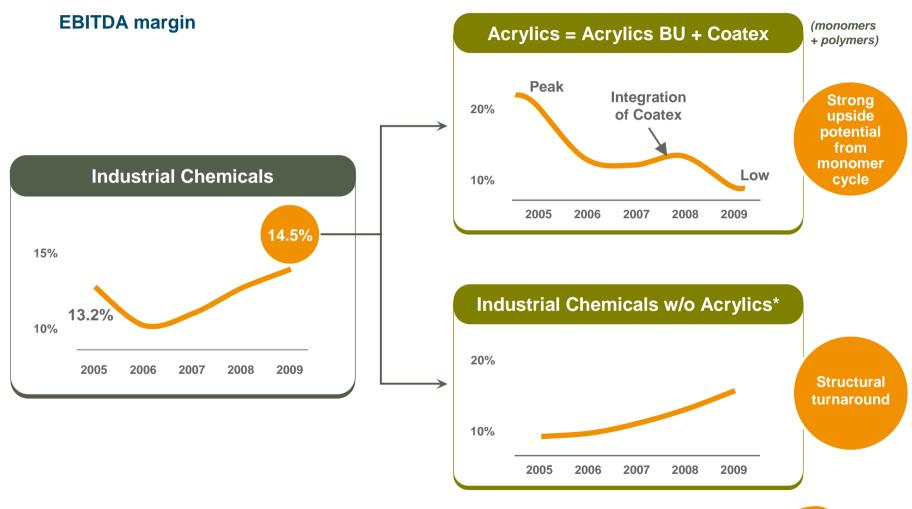
 Increase downstream integration to enhance earnings stability

Key initiatives

- In Europe
 - Optimization plan in Carling (Fr)
 - New 50 kt/yr 2EHA production unit in Carling (Fr) in 1Q'10
- In the Americas
 - Integration & optimization of Clear Lake (US)
 - Rationalization at Bayport (US)
- In new downstream activities
 - Acquisition of Coatex in 4Q'07
 - Acquisition of UCARTM assets in 1Q'10
- Geographical expansion
 - New production unit (Coatex) in China to start-up by mid-2011
 - Expand in the US in Coatings with a combined offer (UCARTM + Coatex)
- From a European upstream competitive player to a worldwide integrated leader

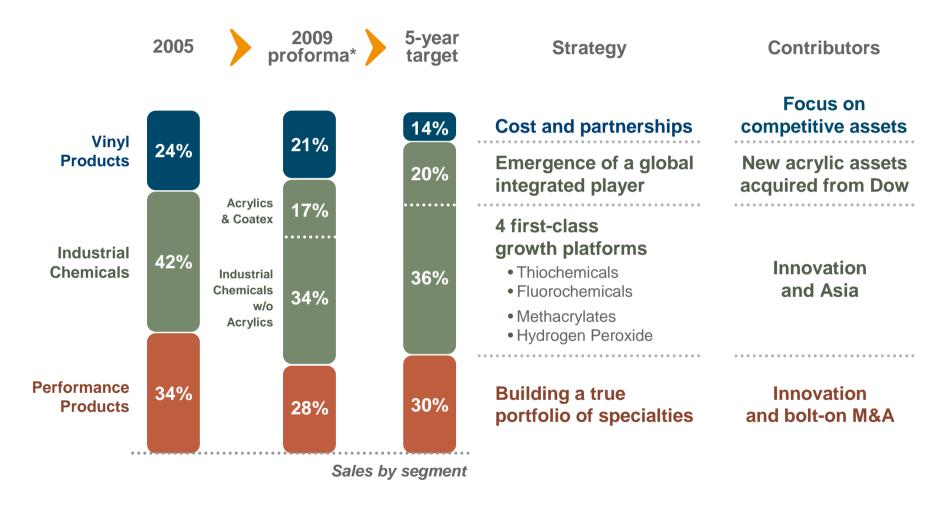


Industrial Chemicals' performance since 2005





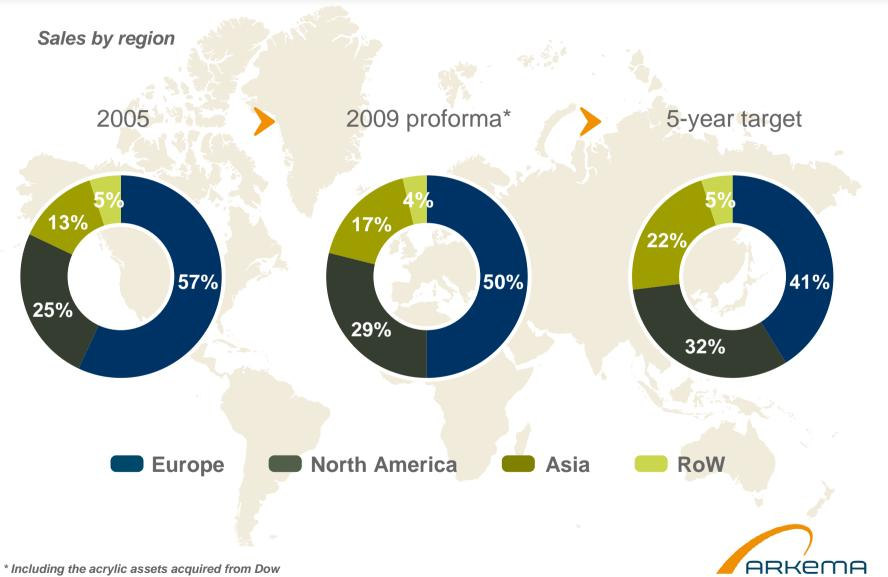
Enhanced portfolio







Balanced geographic position





Initiatives taken since spin off

- Necessary shutdowns of several old loss-making units
- Downstream PVC strengthened
- Optimization of fixed and variable costs
- → + €60m EBITDA gain, break-even lowered by 5 points

Oversupply situation in Europe end 2009

- Contraction of construction in Europe affecting European PVC regional market
- Later end-cycle markets (aluminium) weighed on worldwide caustic soda markets

Mid-term factors

- New ethylene capacities in Middle-East
- CO₂ Emission Trading Scheme (ETS) regulation in Europe





Strong market position in a still fragmented market

- N3 in PVC in Europe
- Unique position in Southern Europe / Mediterranean area
- Strong marketing and industrial partnership in Qatar (QVC)
- Competitive scale of production units (Fos, Lavéra, Balan, Berre)

Long-term strategic orientations

- Pursue cost and partnership strategy
- Break-even reduced by another €50m
- Further divest small non-core businesses
- Reduce relative weight down to 14% of Arkema's sales in 2014





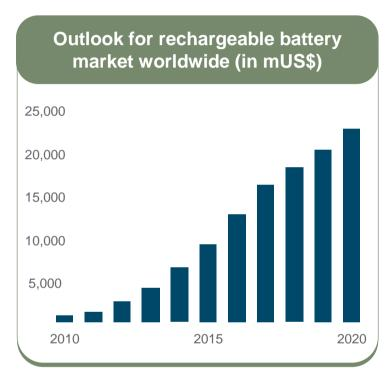
Fuelling the innovation pipeline

Keep strong momentum on

- Solutions for sustainable development
- High performance polymers

6 priorities

- Bio-resourced materials
- New energies:
 - Photovoltaic: +20% avg. growth / year
 - Lithium-ion batteries
- Solutions to reduce CO₂ emissions of end-users
 - Glass coating
 - OLEDs
 - LGWP fluorogases
- Thermoplastic composites as light-weight materials & high mechanical resistance polymers
- Water filtration membrane
- High temperature polymers



Source: Avicenne

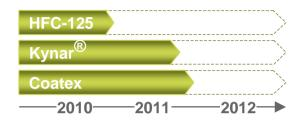
- 15% of R&D efforts allocated to long-term breakthrough projects



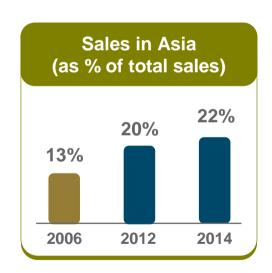


Reinforce presence in Asia

- Successfully achieve current projects in China
 - Partnership with Daikin in fluorogases:
 HFC-125 & new generation blends
 - Construction of Kynar® (fluoropolymers) and Coatex (acrylic polymers) production plants



- Longer-term thoughts in Asia
 - Secure production capacities of acrylic monomers
 - Invest in polyamide polymerization and compounding units
 - Develop manufacturing base in Thiochemicals and further expand presence in H₂O₂
- A third to 50% of development capex in next 3 years





Target 22% of sales in Asia in 2014





5-year (2014) mid-cycle targets

EBITDA margin	5 year (2014) mid-cycle target*
Performance Products	15%
Industrial Chemicals w/o Acrylics	17%
Acrylics	14 to 15%
Vinyls	8 to 9%
Corporate	(1)%
Arkema	>13.5%





- Emerged stronger from 2009 crisis
- Confidence on significant improvement of 2010 earnings while reasonably cautious on market conditions
- High potential to further increase profitability in coming years
 - Continue repositioning of Arkema through geographical expansion, innovation on growing segments and bolt-on M&A
 - 5-year EBITDA margin target (2014) above 13.5% in mid-cycle environment*



Disclaimer

The information disclosed in this document may contain forward-looking statements with respect to the financial condition, results of operations, business and strategy of Arkema. Such statements are based on management's current views and assumptions that could ultimately prove inaccurate and are subject to risk factors such as among others, changes in raw material prices, currency fluctuations, implementation pace of cost-reduction projects and changes in general economic and business conditions.

Arkema does not assume any liability to update such forward-looking statements whether as a result of any new information or any unexpected event or otherwise. Further information on factors which could affect Arkema's financial results is provided in the documents filed with the French Autorité des Marchés Financiers.

Financial information related to 2005 are extracted from pro forma financial statements presented in the 2006 prospectus for the listing of Arkema shares. Financial information for 2006, 2007, 2008 and 2009 are extracted from the consolidated financial statements of Arkema. Quarterly financial information is not audited.

The business segment information is presented in accordance with Arkema's internal reporting system used by the management.

Arkema is a global chemical player consisting of three business segments: Vinyl Products, Industrial Chemicals, and Performance Products. Established in over 40 countries and having 13,800 employees, Arkema achieved sales of 4.4 billion euros in 2009. With its 6 research centers in France, the United States and Japan, and internationally recognized brands, Arkema holds leadership positions in its principal markets.

