

ARKEMA'S FINANCIAL FRAMEWORK



- ► Gearing at ~40% in 2017
- ▶ Net debt / EBITDA ~1.5x in 2020

Liquidity reserves ≥ €0.5 bn

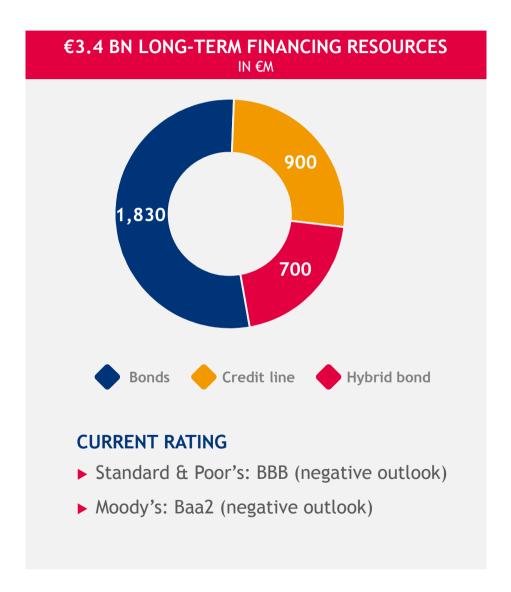
4
PRINCIPLES

Debt maturity ≥ 3 years

Optimize cost of debt



STRONG AND BALANCED FINANCIAL STRUCTURE

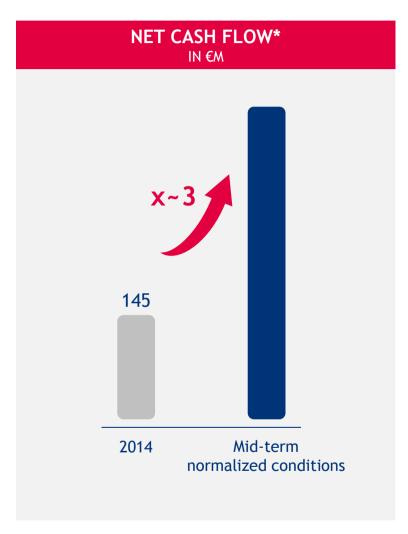








IMPROVE CASH FLOW GENERATION



Increase cash conversion of EBITDA for the medium term from ~25% on average to 35%**

- ▶ Based on EBITDA progression according to Group's ambition
- ► Cost of debt ~3% / year
- ► Tax ~30% of REBIT
- Other elements ~€(35) m/ year
- ► Working capital ~15% of sales
- ► Capex ~5.5% of sales



 $^{^{*}}$ Net cash flow excluding M&A, exceptional capex (such as Kerteh), dividend and cost of hybrid

^{**} Net cash flow / EBITDA

CONTINUED FOCUS ON WORKING CAPITAL IMPROVEMENT

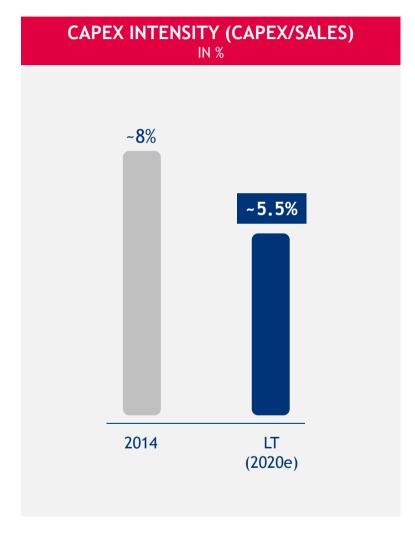


30 to 40 €m expected gains on working capital from new IT roll-out

- ▶ Worldwide integrated SAP system to optimize supply chain
- ▶ More integrated and comprehensive business data
- ▶ Roll-out completed by end 2017
- ▶ €40 m capex over 3 years (2015-2017)



REDUCE CAPEX INTENSITY



Reduce capex intensity

- ▶ Bostik capex between 2.5 and 3% of sales
- Current exceptional investments now completed

Maintenance capex at ~3% of sales

Development capex at~2.5% of sales with an IRR hurdle rate equal to or above 15% after tax

- Main growth projects underway:
 - Fluorogases: new 1234yf production unit (China)
 - Filtration and adsorption: x2 production capacities of molecular sieves (France) announced today
 - Organic peroxides: x2 production capacities (China)



DISCIPLINED CASH ALLOCATION

HIGH RETURN ON DEVELOPMENT CAPEX

At least 15% after tax IRR

SELECTIVE PROFITABLE BOLT-ON ACQUISITIONS

IRR similar to organic growth

DIVESTMENT OF UNDERPERFORMING NON CORE ASSETS

~€500 m sales remaining*

DELIVER HIGH PREMIUM ON WACC

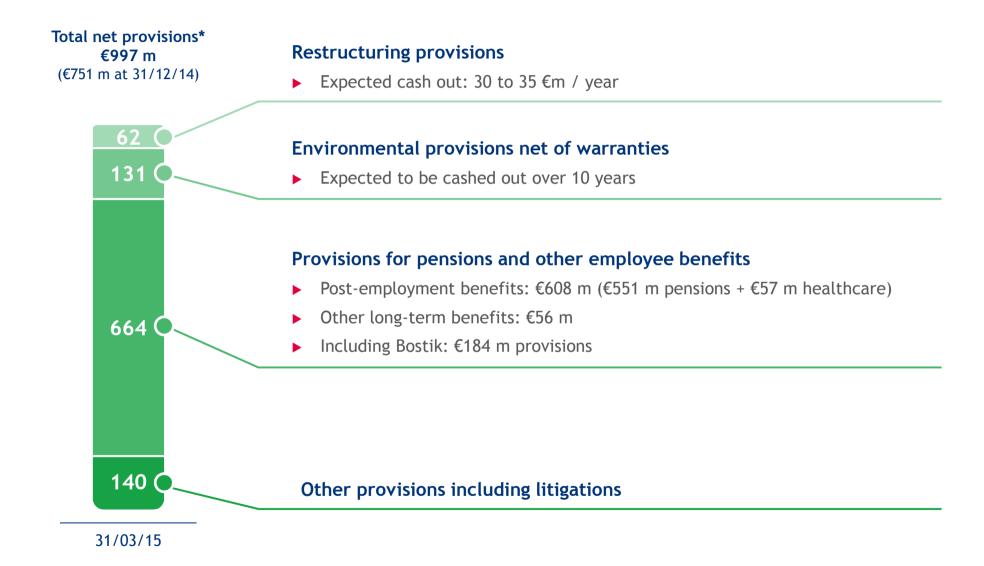
DIVIDEND GROWTH CONSISTENT WITH PROFIT DEVELOPMENT

x2.5 since 2007

CREATE VALUE FOR SHAREHOLDERS ON THE LONG-TERM



PROVISIONS





BOSTIK PURCHASE PRICE ALLOCATION: BALANCE SHEET IMPACT

IFRS 3 (revised standard): acquisition subject to Purchase Accounting

- ▶ Recognition of assets acquired and liabilities assumed at fair value
 - Adjustment of book value
 - Recognition of corresponding deferred tax liabilities
- ▶ Determination of goodwill finalized within maximum 12 months after acquisition

		IN €BN
1	Net cash paid (€1,629 m) - book value (€470 m)	1.16*
2	Adjustments made to book value of assets	+ 0.81
3	Deferred tax liability (33.3% x 2)	- 0.27
	→ Preliminary goodwill (1 - 2 - 3)	= 0.62



BOSTIK PURCHASE PRICE ALLOCATION: P&L IMPACTS

EBIT: CHARGES BOOKED IN "OTHER INCOME AND EXPENSES"

IN €M

Inventory step-up	~35	One-off in 1H'15
Additional depreciation on tangible assets	~20 / yr	Over 3 years
Additional depreciation on intangible assets	~20 / yr	Over 20 years

TAXES: PROFIT AFFECTING APPARENT TAX RATE

IN €M

Reversal of deferred tax liabilities	20 10	1H'15 Afterwards / year
Recognition of deferred tax assets France	> €50 m To be finalized	1H'15



NEW SEGMENT REPORTING

HIGH PERFORMANCE MATERIALS

- Specialty Adhesives (Bostik)
- Technical Polymers
 - Specialty polyamides
 - PVDF
- Performance Additives
 - Filtration and adsorption
 - Organic peroxides
 - UV curing resins (Sartomer)

INDUSTRIAL SPECIALTIES

- Thiochemicals
- PMMA
- ► Fluorogases
- ► Hydrogen Peroxide

COATING SOLUTIONS

- Acrylics (upstream)
- Coating Resins and Additives (downstream)
 - Coating resins
 - Rheology additives (Coatex)

Implemented from 2Q'15



APPENDICES



REPORTING ADJUSTMENTS

- ▶ Bostik included in High Performance Materials since 1Q'15
- ► Sartomer, a pure specialty business placed under Bernard Pinatel's responsibility in High Performance Materials
- ▶ Some other minor adjustments

	HIGH PERFORMANCE MATERIALS	INDUSTRIAL SPECIALTIES	COATING SOLUTIONS
Additions	Sartomer (Performance Additives)	Functional polyolefins (PMMA) Casda (Fluorogases)	Acrylic impact modifiers
	Functional polyolefins (Filtration & Adsorption)		
Exits	Casda (Technical Polymers)		Sartomer
	Acrylic impact modifiers (Organic Peroxides)		
Sales impact	(96)	+297	(201)
EBITDA impact	+30	+12	(42)



PERFORMANCE BY SEGMENT (NEW REPORTING)











DISCLAIMER

The information disclosed in this document may contain forward-looking statements with respect to the financial condition, results of operations, business and strategy of Arkema. Such statements are based on management's current views and assumptions that could ultimately prove inaccurate and are subject to material risk factors such as among others, changes in raw material prices, currency fluctuations, implementation pace of cost-reduction projects and changes in general economic and business conditions. These risk factors are further developed in the reference document.

Arkema does not assume any liability to update such forward-looking statements whether as a result of any new information or any unexpected event or otherwise.

Further information on factors which could affect Arkema's financial results is provided in the documents filed with the French *Autorité des marchés financiers*.

Financial information for 2015, 2014, 2013, 2012, 2011, 2010, 2009, 2008, 2007, 2006 and 2005 is extracted from the consolidated financial statements of Arkema. Quarterly financial information is not audited.

The business segment information is presented in accordance with Arkema's internal reporting system used by the management.

The definition of the main performance indicators used can be found in the reference document filed with the French *Autorité des Marchés Financiers* and available on www.finance.arkema.com

