

Autumn Conference, Kepler Cheuvreux Paris, 17th September 2014

Thierry Lemonnier, CFO





€1,520m sales

-3.3% versus 2Q'13 at constant scope of business and exchange rate Volumes up +2.5% excluding impact of Chauny shutdown

€206m EBITDA

Versus €273m in 2Q'13 fully attributable to:

- Challenging market conditions in Fluorogases
- After a good start of the year, temporary unfavorable factors in polyamide 12 and lower than expected volumes in acrylics
- Exchange rate effect (€/US\$, €/JPY)

Solid performance of the other product lines

Resilient 13.6% EBITDA margin

In current more challenging environment

€1,106m net debt

Below last year's level (€1,150m end of June 2013)

Outlook

- FY 2014 EBITDA target close to €800m
- 2015 expected to show significant improvement
- Mid-term targets confirmed with an achievement, initially planned for 2016, now set for 2017

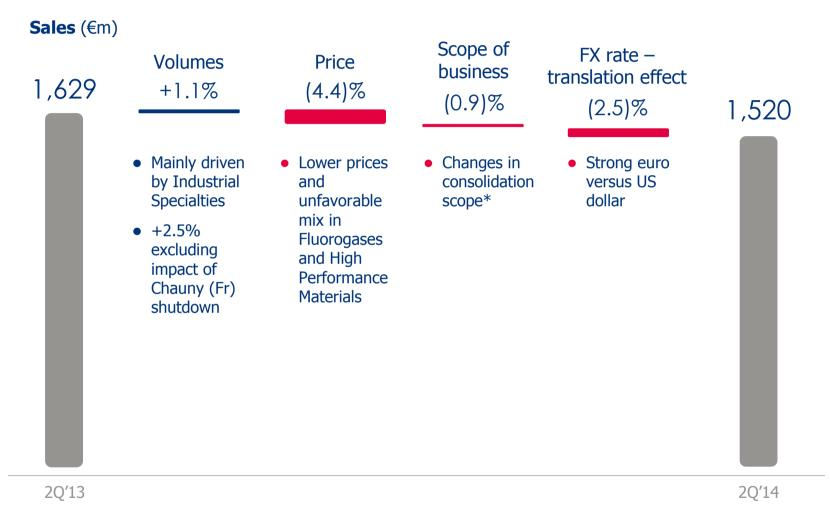




In €m (except EPS)	2Q'13	2Q'14	variation
Sales	1,629	1,520	(6.7)%
EBITDA	273	206	(24.5)%
EBITDA margin	16.8%	13.6%	
Recurring operating income	195	126	(35.4)%
Adjusted net income	124	68	(45.2)%
Net income (Group share)	112	47	(58.0)%
Adjusted EPS	1.98	1.07	(46.0)%



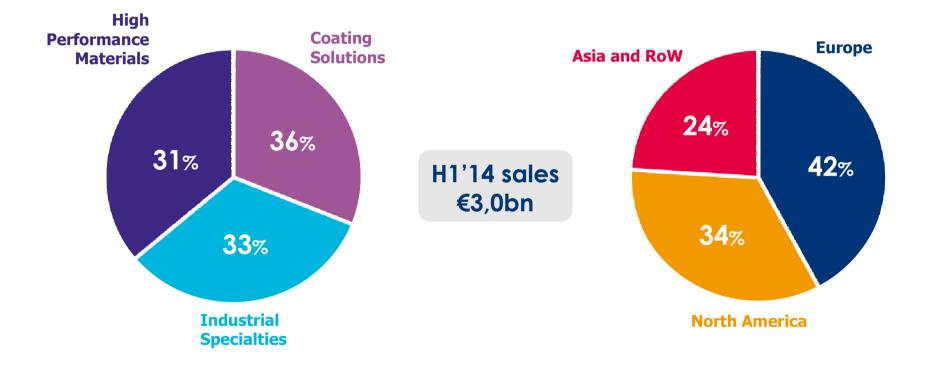




* Daikin Arkema Refrigerants now accounted for under the equity method and coating resins in South Africa unconsolidated











In €m	2Q'13	2Q'14	variation		
Sales	477	451	(5.5)%	Volumes	+0.9%
EBITDA	93	67	(28.0)%	Prices	(4 .1) %
EBITDA margin	19.5%	1 4.9 %		FX (translation)	(2.3)%
Recurring operating income	68	41	(39.7)%	Scope	-

Technical Polymers	Filtration & Adsorption	Organic Peroxides
43%	32%	25%
Ī	÷	÷
 Polyamides €(7)m EBITDA from large maintenance turnaround in Mont (Fr) Higher competitive pressure on polyamide 12 Strong profitability of polyamide 11 Unfavorable FX rates (transactional) 	 Solid performance YoY Different pattern of seasonality in the Oil & Gas business versus 1Q'14 	 Solid volume growth supported by automotive and plastic industry
PVDFGood growth (batteries, photovoltaic, etc.)		





In €m	2Q'13	2Q'14	variation		
Sales	540	509	(5.7)%	Volumes	+5.5%
EBITDA	114	80	(29.8)%	Prices	(8.2)%
EBITDA margin	21.1%	15.7%		FX (translation)	(2.3)%
Recurring operating income	85	50	(41.2)%	Scope	(0.7)%

of segment 2Q'14 sales			
Thiochemicals	Fluorogases	РММА	H ₂ O ₂
29%	25%	34%	12%
÷	÷	÷	÷
 Strong performance in oil & gas and animal nutrition €(5)m EBITDA from large maintenance turnaround in Beaumont (US) 	 Volumes up YoY on better weather conditions than in 2Q'13 Lower prices and unfavorable product mix Market conditions stabilized at low levels 	 Solid volume growth supported by improving demand in automotive 	 Contrasted performance by region





In €m	2Q'13	2Q'14	variation		
Sales	602	555	(7.8)%	Volumes	(2.0)%
EBITDA	84	71	(15.5)%	Prices	(1.2) %
EBITDA margin	14.0%	1 2.8 %		FX (translation)	(2.7)%
Recurring operating income	61	48	(21.3)%	Scope	(1.9) %

Acrylics (acid + esters)	Coating Resins	Coatex	Sartomer
39%	38%	9%	14%
	Ĭ		V
 Margins between low and mid-cycle, in line with FY'14 assumption First benefits from shutdown of Chauny (Fr) Start-up of new methyl acrylate unit in Clear Lake (US) end of June Propylene supply from PDH (today's announcement) 	 Lower than expected volumes with low deco paints in the US (no catch-up post cold winter) Improved product mix and cost optimization Geographical expansions in China and Brazil 	 Strong development of new markets 	• Good ts volumes





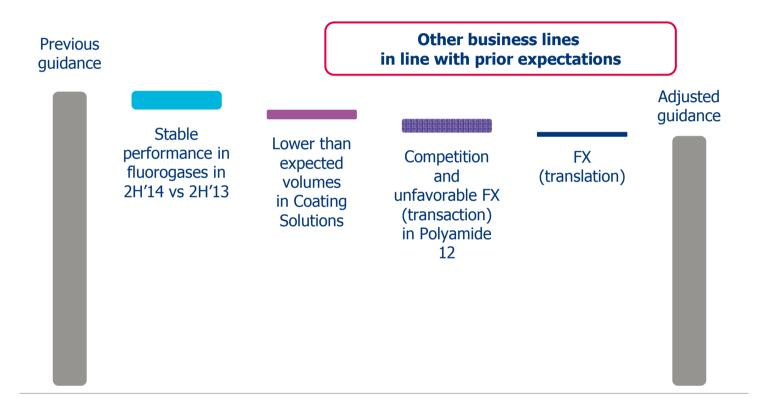
ln €m	2Q'14	
EBITDA	206	Usual peak of working capital end of June
Working capital variation*	(28)	✓ €(180)m working capital variation [*] in 1H'14
Taxes	(39)	should largely reverse by year end
Cost of debt	(10)	
Recurring capex	(80)	
Others	(16)	
RECURRING CASH FLOW	33	
Non-recurring items in operating and investing cash flow	(17)	Including €(6)m restructuring expenses
Non recurring capex	(33) —	Thiochemicals in Malaysia: largest industrial project
FREE CASH FLOW	(17)	✓ €1,106m net debt end of June 2014
Impact of portfolio management	+3	 (vs €923m end of December 2013) including: €117m dividend paid in May
NET CASH FLOW	(14)	 €32m share capital increase reserved for employees

* Variation in working capital and fixed asset payables excluding non-recurring items





- Economic environment in 2H'14 assumed to be in continuity with 2Q'14
- Target: FY 2014 EBITDA close to €800m



2015 expected to show significant improvement (see next slide)



4 important profitability drivers in 2015 and beyond

Fluorogases - Worldwide



First benefits of internal and external elements to restore progressively profitability

Oil & Gas - Worldwide



New phase of significant growth for several business units starting after a few years of relative weakness

Thiochemicals – Malaysia / Asia



New growth driver supporting strong development of Thiochemicals (significant growth in past 10 years)

Acrylic monomers – China / Asia



Benefit from Asian superior growth with Jurong acquisition





- Acrylics acquisition in China: closing expected in September 2014*
- Thiochemicals platform in Malaysia: mechanical completion expected end of summer 2014

New methyl acrylate unit in Clear Lake

- Completion of the US\$ 110m investment plan in Texas over 3 years
- Ramp up with applications in water treatment, superabsorbents and enhanced oil & gas recovery

Accelerate benefits from recent projects:

- Acrylic resins in China and Brazil
- PA 10.10 at Hipro

Reinforce cost saving initiatives:

• Operational excellence program increased from €50m to €100m


Restore profitability of Fluorogases:

- Take back mid-term profitability to historical level
- Recovery plan clearly identified
- First notable benefits in 2015

* Project subject to the authorization of the relevant authorities in China and to several administrative formalities



Restoring profitability of Fluorogases



	Action plan (significant elements)
Cost optimization	 Develop upstream integration: breakthrough project to be announced in coming months Address competitiveness issues in Europe: reflections progressing
Evolution of regulatory framework	 Quotas of R22 in the US for coming years expected before year end 134a in US: final resolution on antidumping duties expected to be released in 4Q'14 F-gas regulation in Europe from 1st January 2015
Developments	 Next generation products Growth in fluoropolymers (captive and merchant use) Increase share of specialties (agriculture, electronics)





Accelerate growth in Thiochemicals

Arkema's Thiochemicals

- #1 worldwide with manufacturing sites in every region: Americas, Asia, Europe
- State-of-the-art technology and know-how
- Internationally recognized brand and highly differentiated level of services



- End of 2014, major capex behind us (Lacq, Kerteh) in a capital intensive industry
- Attractive end markets: methionine, oil & gas, agriculture (+5%/year growth)
- Limited number of major players

Finalizing major projects

Lacq 2014



- H₂S supply secured for the next 30 years
- Risk existing at the spin-off removed
- Incremental expansion of capacity at low cost

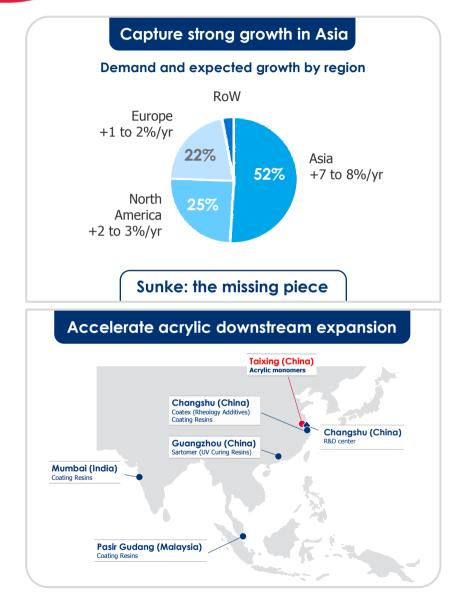
Thiochemicals in Malaysia



- New growth platform
- Mechanical completion expected end of summer 2014
- High confidence in new process (bio-methionine)

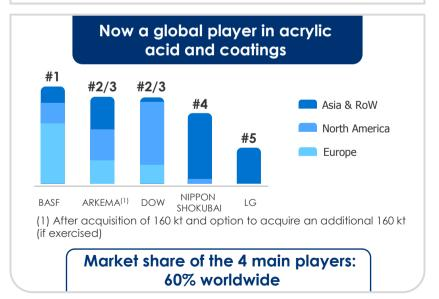


Acquisition in acrylics in China: Sunke





Benchmark: US\$ invested for 1t of acrylic acid produced





A long-term transformation project

2006 - 2012

Portfolio and Group organization restructured

• More focused and resilient portfolio of businesses and well balanced geographical coverage

2011 – 2012: Fluorogases and Acrylics close to peak market conditions

2006

2013 - 2014

Transition towards growth phase

- Implementation of significant growth projects (period of higher capex)
- Fluorogases (low) and Acrylics (mid to low) with more challenging market conditions

2015 - 2020

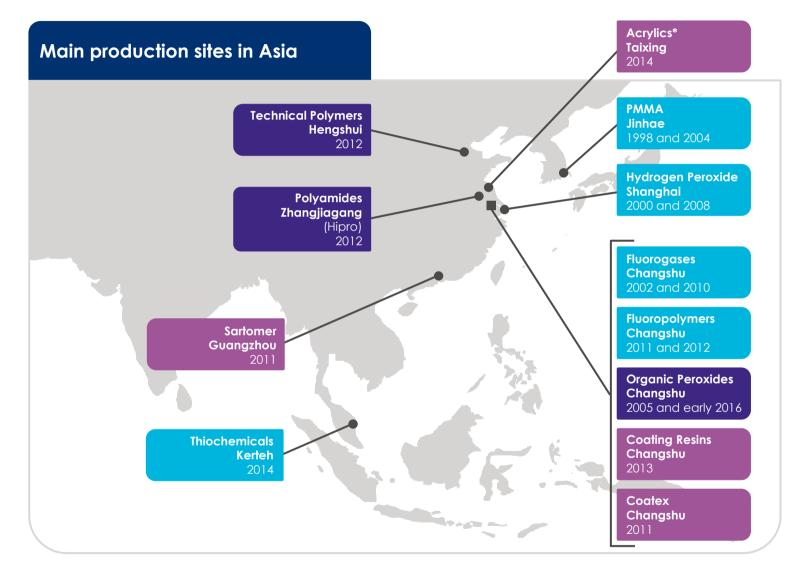
Accelerate growth

Benefits from:

- Significant projects started
- Product innovations from megatrends (lightweight materials, new energies, consumers, electronics...)
- Acquisitions in High Performance Materials and acrylic downstream
- Gradual recovery in US and Europe
- Progressive
 improvements
 of Fluorogases
 and Acrylics
 conditions

2020

Footprint now well in place in Asia



* Project subject to the authorization of the relevant authorities in China and to several administrative formalities





- Thorough review of each business unit prospects
- Financial mid-term (MT) targets confirmed:
 - €8 billion sales
 - 16% EBITDA margin
- MT targets, initially planned for 2016, now set for 2017 to take into account a more progressive return to normalized conditions
- Growth in 2015 and beyond supported by recent or ongoing large projects
 - Footprint now well in place in Asia
 - Contribution from Kerteh, Jurong*, developments in oil & gas
 - Lower organic capex
- Benefit from €100m operational excellence gains
- After acrylics acquisition in China, priority on acquisitions in High Performance Materials

2020 targets confirmed

* Project subject to the authorization of the relevant authorities in China and to several administrative formalities





The information disclosed in this document may contain forward-looking statements with respect to the financial condition, results of operations, business and strategy of Arkema. Such statements are based on management's current views and assumptions that could ultimately prove inaccurate and are subject to risk factors such as among others, changes in raw material prices, currency fluctuations, implementation pace of cost-reduction projects and changes in general economic and business conditions.

Arkema does not assume any liability to update such forward-looking statements whether as a result of any new information or any unexpected event or otherwise. Further information on factors which could affect Arkema's financial results is provided in the documents filed with the French *Autorité des Marchés Financiers*.

Financial information for 2014, 2013, 2012, 2011, 2010, 2009, 2008, 2007, 2006 and 2005 is extracted from the consolidated financial statements of Arkema. Quarterly financial information is not audited.

The business segment information is presented in accordance with Arkema's internal reporting system used by the management.

The definition of the main performance indicators used can be found in the reference document filed with the French *Autorité des Marchés Financiers* and available on www.finance.arkema.com

