

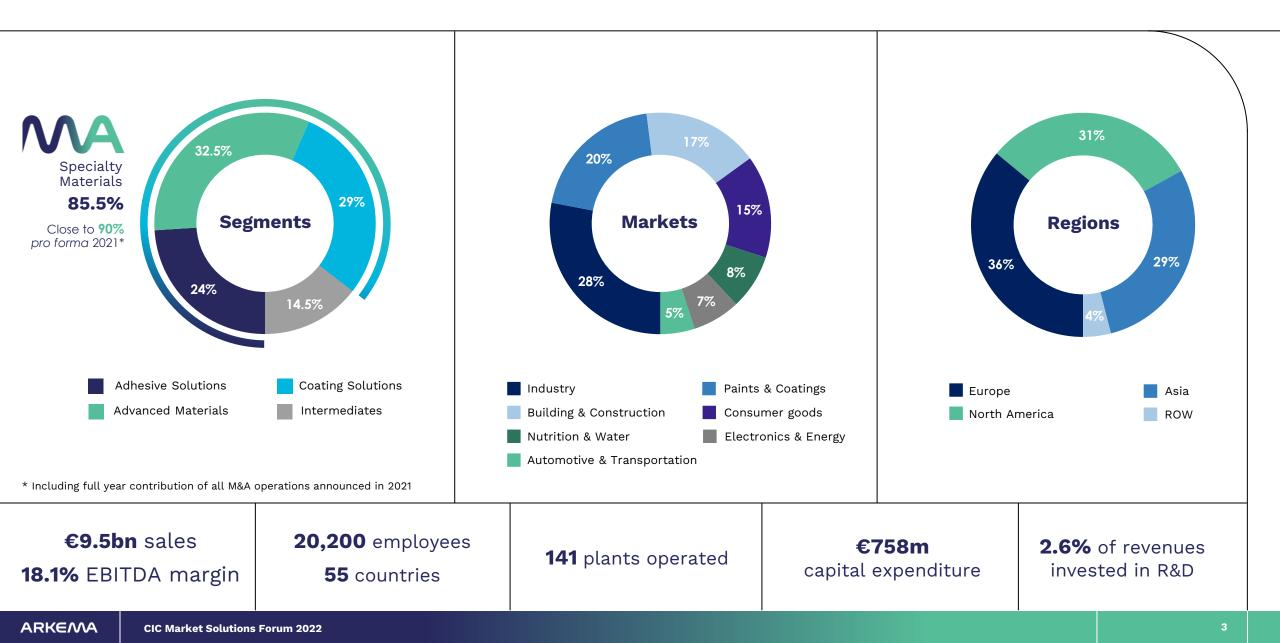
CIC Market Solutions Forum 2022

7 December 2022

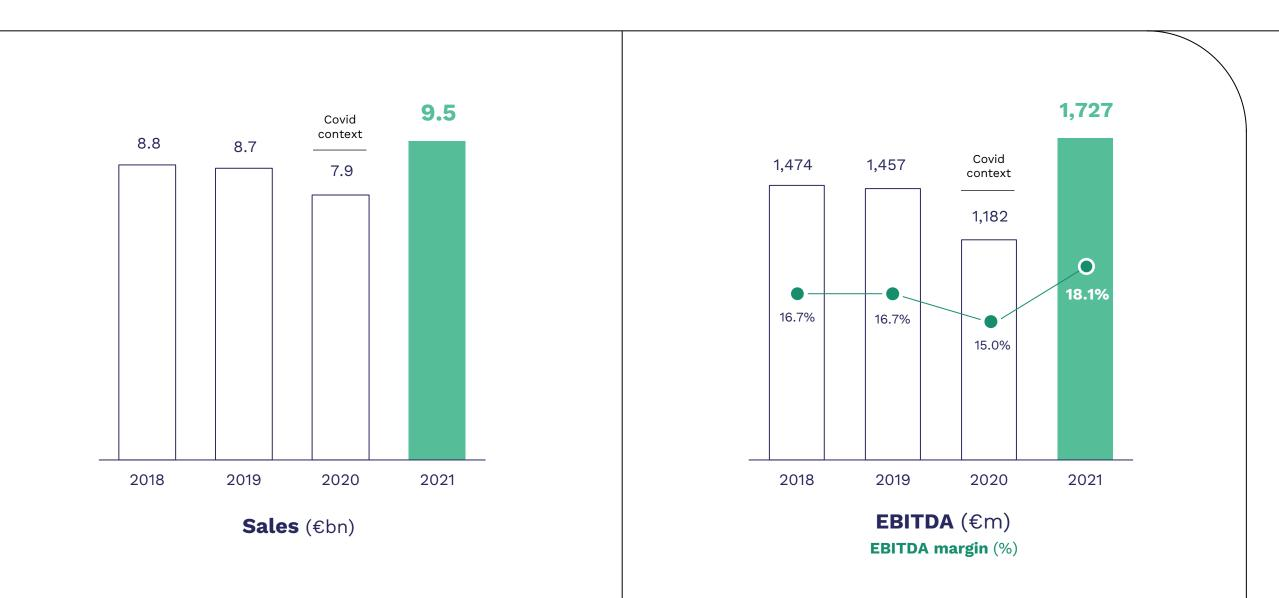
Arkema in a snapshot Innovative materials for a sustainable world

ARKEMA CIC Market Solutions Forum 2022

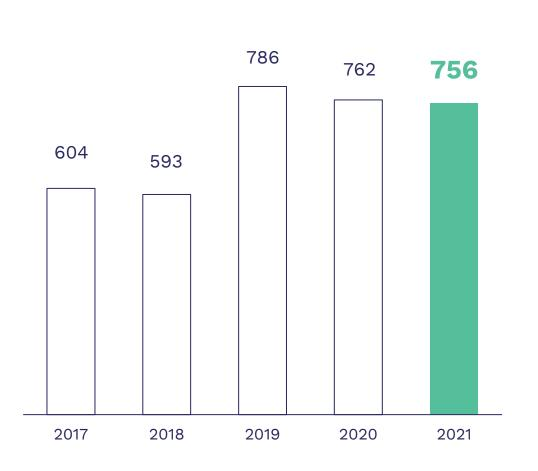
Arkema at a glance (2021)



Excellent 2021 financial performance in a demanding context



Strong cash generation



Recurring cash flow (€m)

→ EBITDA to cash conversion rate
 43.8% in 2021
 In line with the long-term target of 40%

Tightly controlled working capital 12.7% of sales at end-December 2021

ightarrow Recurring capital expenditure

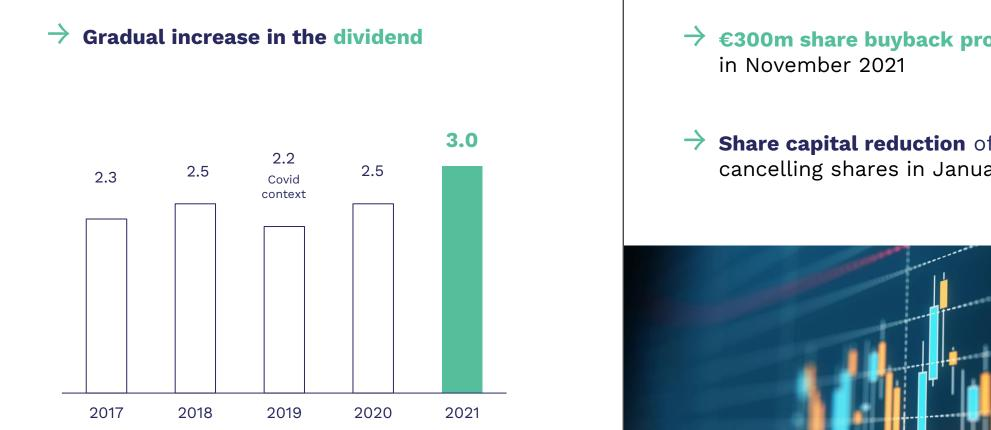
€506 m in 2021

Excluding the 2 major projects of PA11 in Singapore and hydrofluoric acid with Nutrien in the United States (€252 m)

Well-established financial resources



Strong value creation for shareholders



Dividend (in €/share) per fiscal year → €300m share buyback program finalized

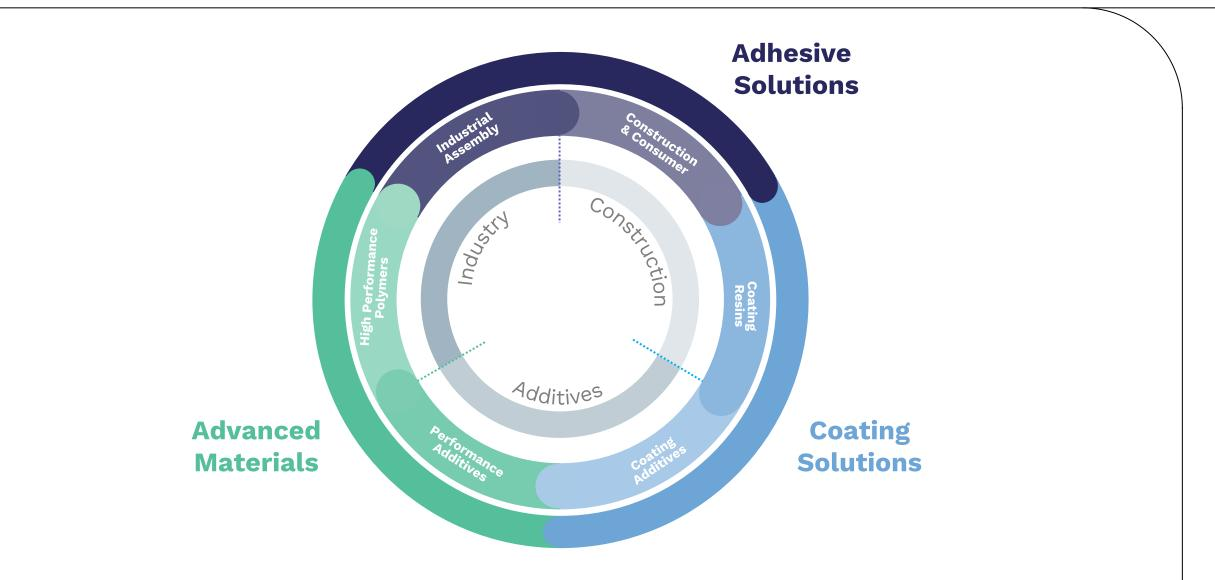
 \rightarrow Share capital reduction of 3.2% by cancelling shares in January 2022



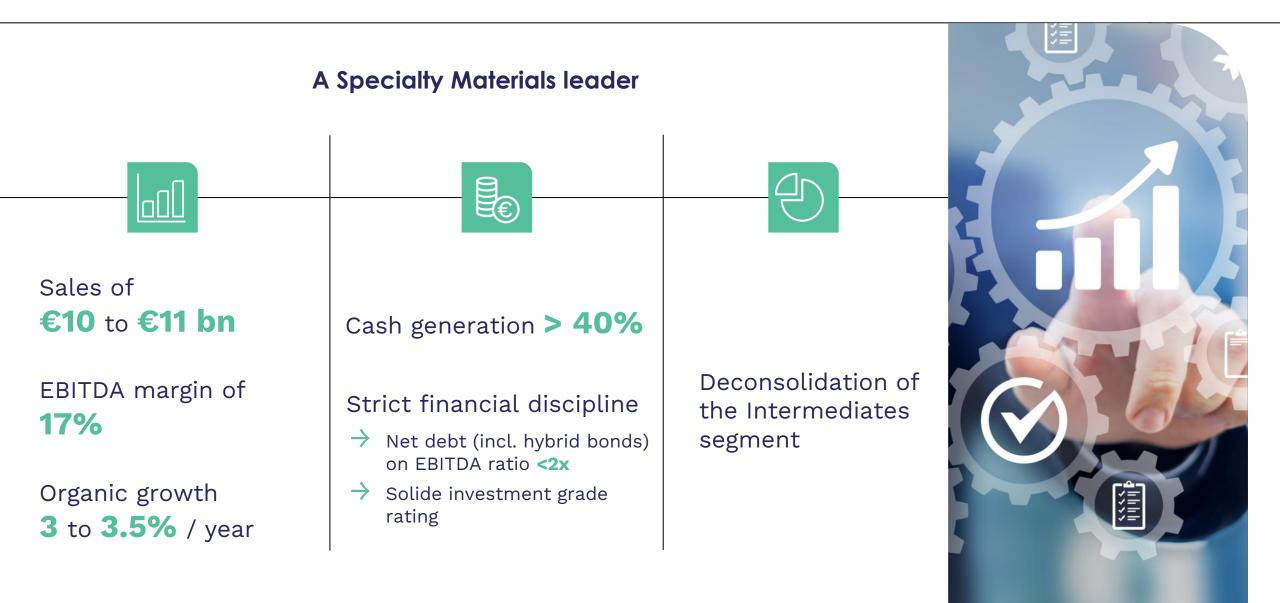


Strategy and ambition

Materials science at the core of our streamlined portfolio



Our 2024 ambition



A strategy supported by 4 levers



Strengthen Specialty Materials through **bolt-on acquisitions**




Rank among the best-in-class chemicals companies in terms of **CSR**

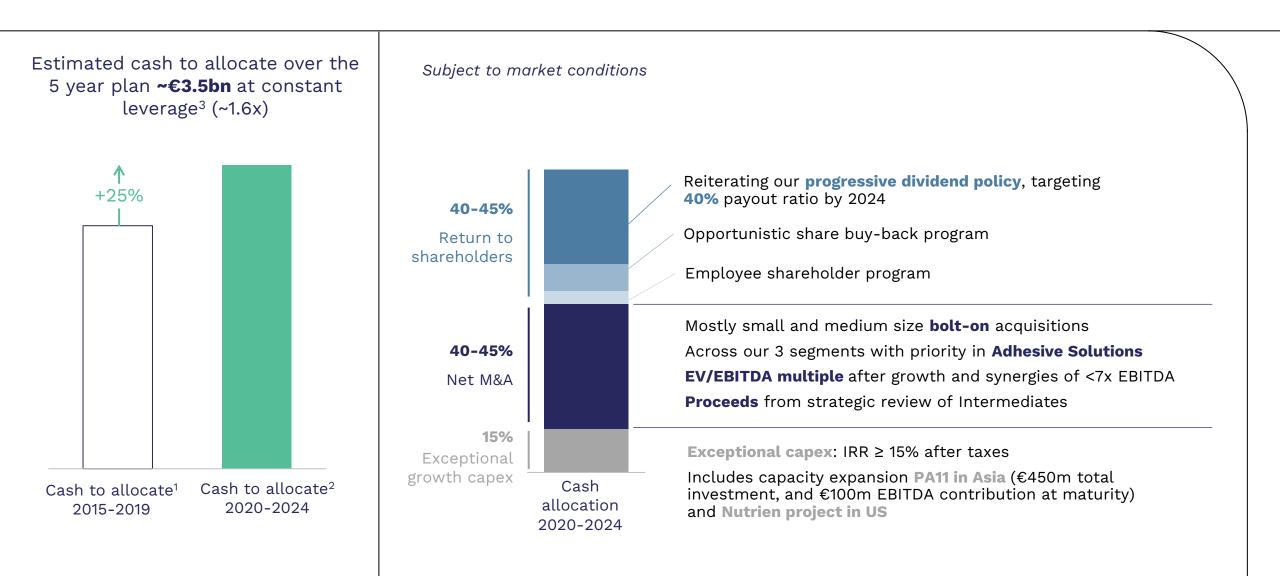
Accelerate organic growth and sustainable innovation



Pursue operational and commercial excellence initiatives

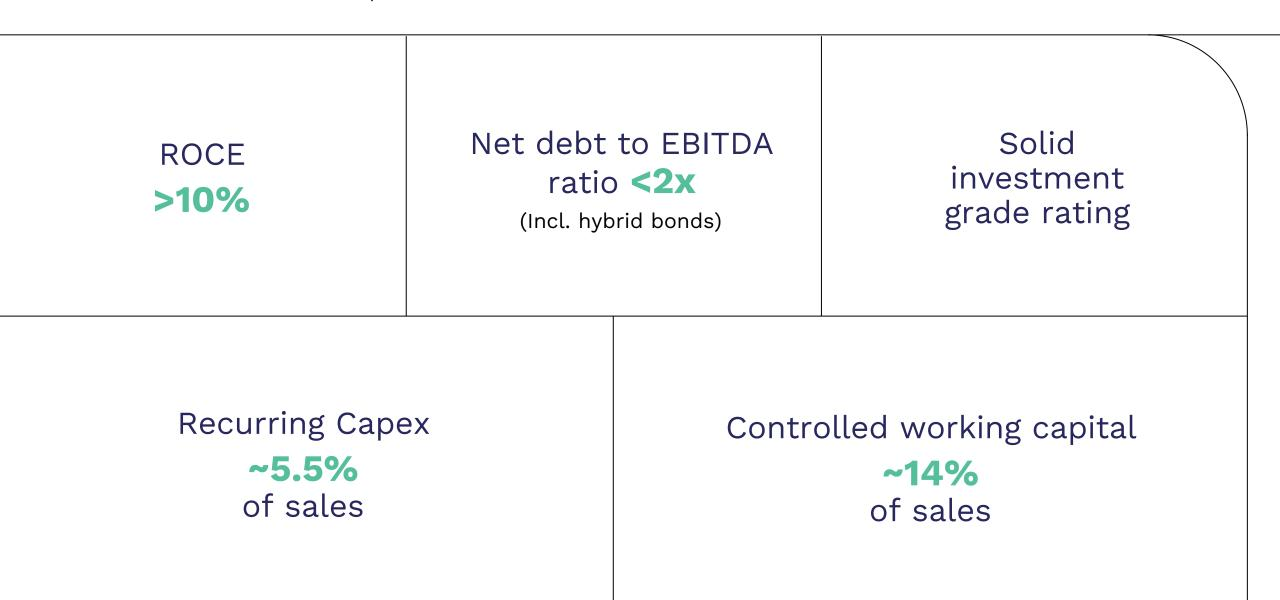


Cash allocation priorities



1. Cash from operations minus recurring CAPEX 2. Cash from operations minus recurring CAPEX plus additional net debt available at constant leverage 3. 1.6x net debt to EBITDA ratio incl. €700m hybrid bonds

Strict financial discipline

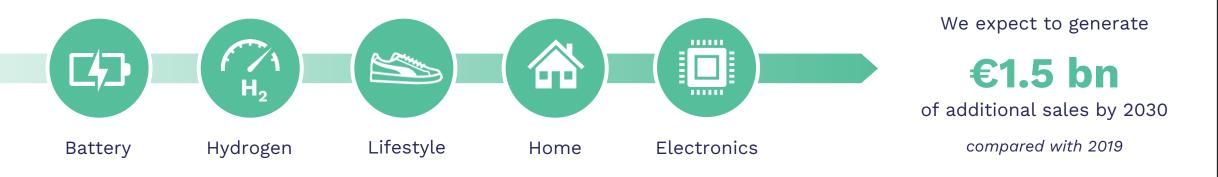




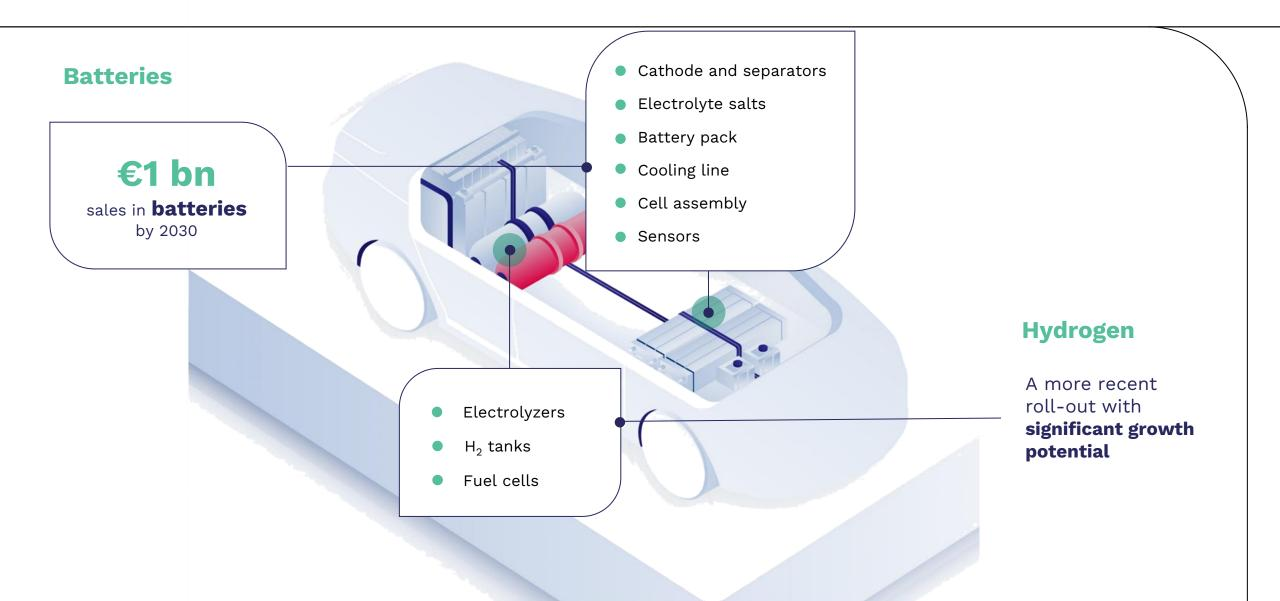
Accelerate organic growth and sustainable innovation

Expanding opportunities from our sustainability-driven innovation





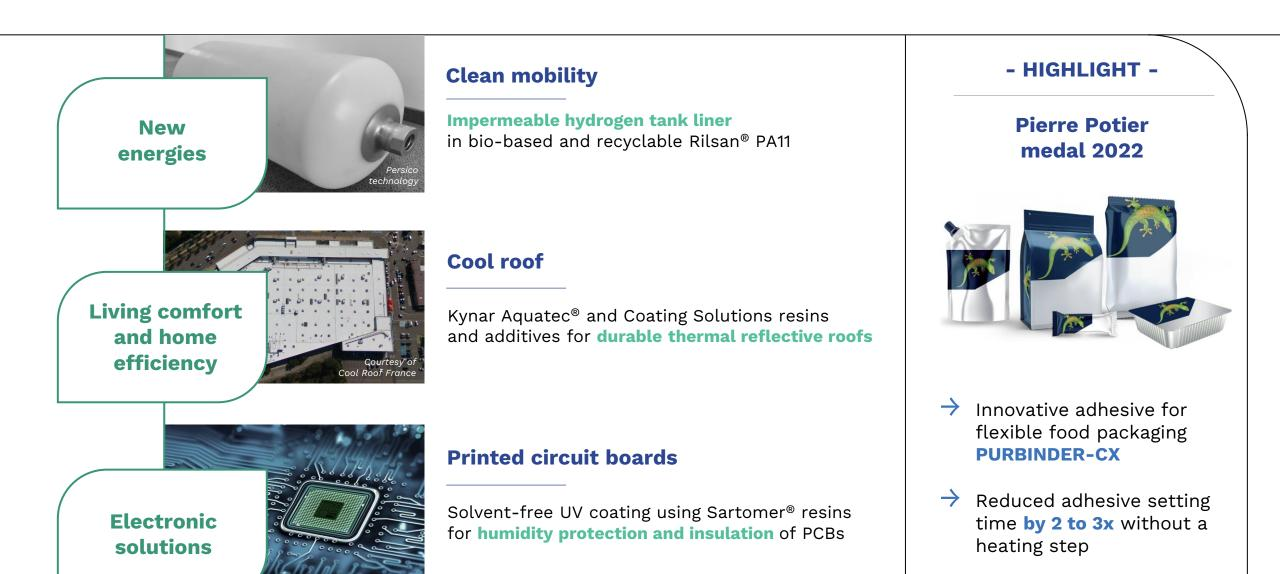
Strong growth potential in clean mobility



Sustainability at the heart of our latest innovations



Sustainability at the heart of our latest innovations (cont'd)

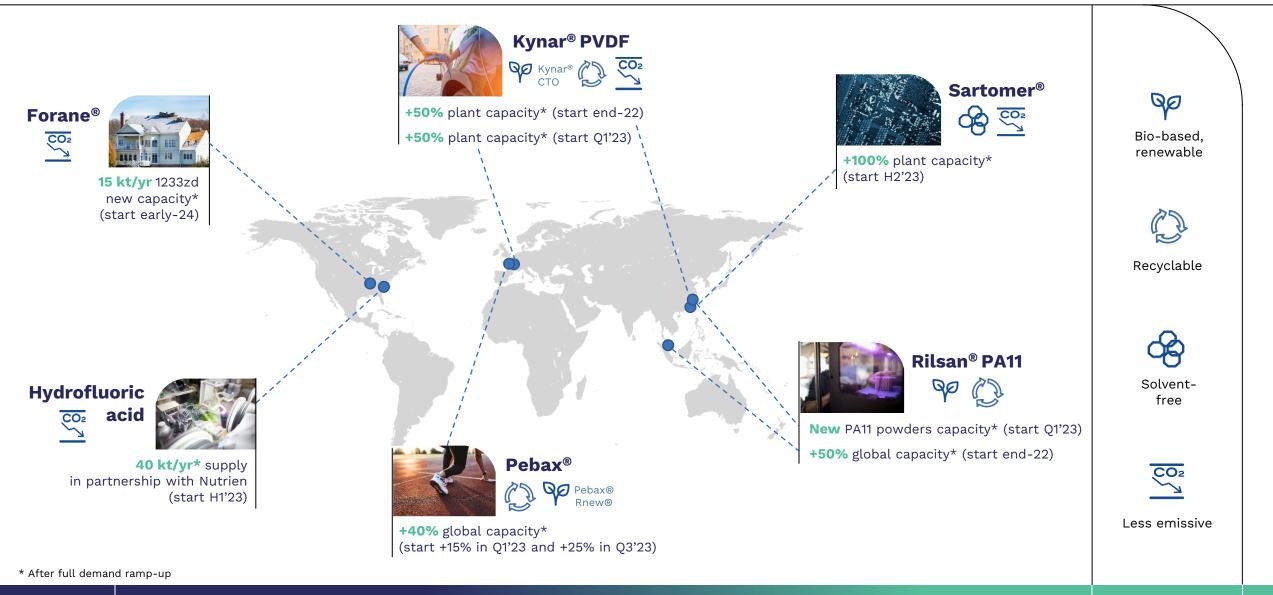


ARKEMA CIC Market Solutions Forum 2022

Booming demand for our high performance Pebax[®] elastomers



High return investments strengthening our sustainable growth profile





Strengthen Specialty Materials through bolt-on acquisitions

Integration of recent acquisitions to bolster Adhesive Solutions

Ashland Performance Adhesives



- → First-class leader in high performance adhesives in the United States
- \rightarrow ~US\$360m sales in 2021
- → Finalized on 28 February 2022

Permoseal (South Africa)

- Adhesive solutions for DIY, packaging and construction
- → €43m sales in 2021
- → Finalized on 1 July 2022



- High performance adhesives for residential construction
- → \$12m annual sales
- Finalized on 1 June 2021



Poliplas (Brazil)

- Hybrid technology selants and adhesives for construction
- → ~€10m sales in 2020
- → Finalized on 1 March 2021

PMP (China)

- Hot-melt adhesives for the consumer electronics market
- → >€1m annual sales
- → Finalized on 1 April 2022

Continued business portfolio management

Finalization of a high-value bolt-on acquisition in Coating Solutions



- Leading player in solvent-free waterborne acrylic resins for architectural & decorative paints, textiles, pressure sensitive adhesives
- ~US\$40m sales in 2021 and
 230 employees
- \rightarrow Finalized on 1 September 2022

Disposal of Febex



- Proposed disposal to Belgian group
 Prayon
- Phosphorus derivatives used in electronics and pharmaceuticals
- → ~€30m sales in 2021, 59 employees
- \rightarrow Closing expected in Q1 2023



Rank among the best-in-class chemicals companies in terms of CSR

Arkema Corporate Social Responsibility policy



Deliver sustainable solutions driven by innovation	Manage our activities as a responsible manufacturer	Cultivate an open dialogue and close relations with our stakeholders	
 Responsible product stewardship Solutions addressing social challenges provided by 5 innovation platforms: New energies Natural resources management Living comfort & home efficiency Lightweight materials & design Electronics solutions 	 → Safety of people and processes → Health → Climate → Resources management → Environment 	 → Ethics → Human rights → Diversity & inclusion → Employee development → Responsible value chain → Corporate citizenship 	

Recognized non-financial performance

Member of Dow Jones Sustainability Indices

Powered by the S&P Global CSA

→ 3rd place in DJSI World 2021

« Chemicals » category

CSA score by S&P Global: 82

MSCI 🛞

Rating: 🗛



B for climate change



Among the best performing **3%** in the sector

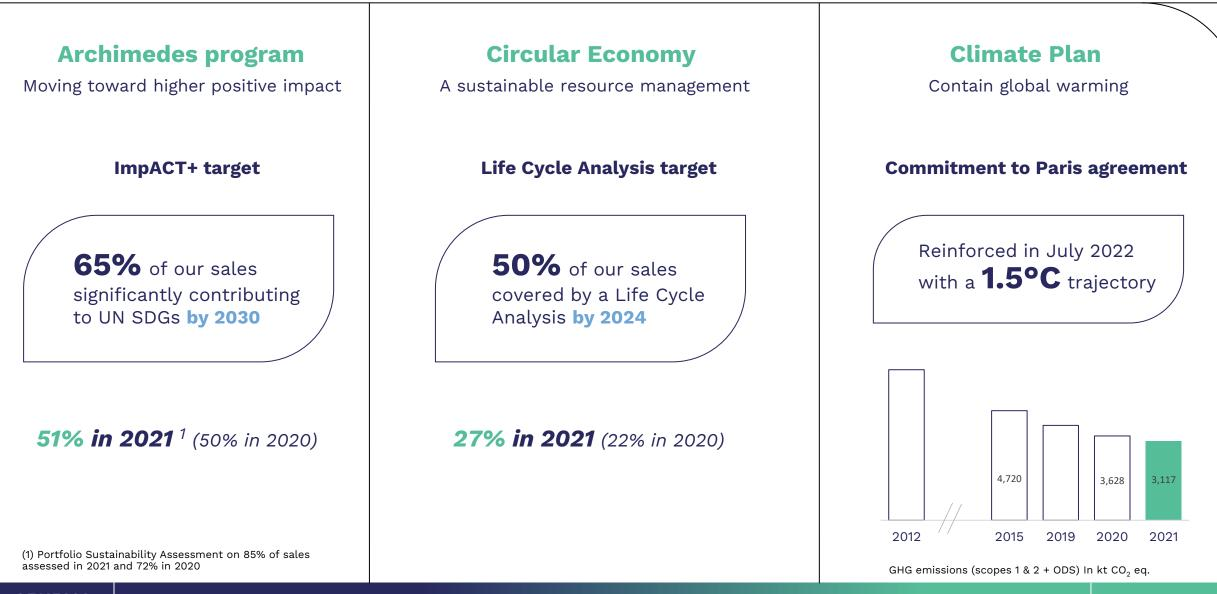


MOODY'S ESG Solutions **Superior percentile** across all sectors Score 2022: 69 SUSTAINALYTICS-**ISS ESG** ▷ a Morningstar company RATED 1st decile (global) (Oct. 2022)

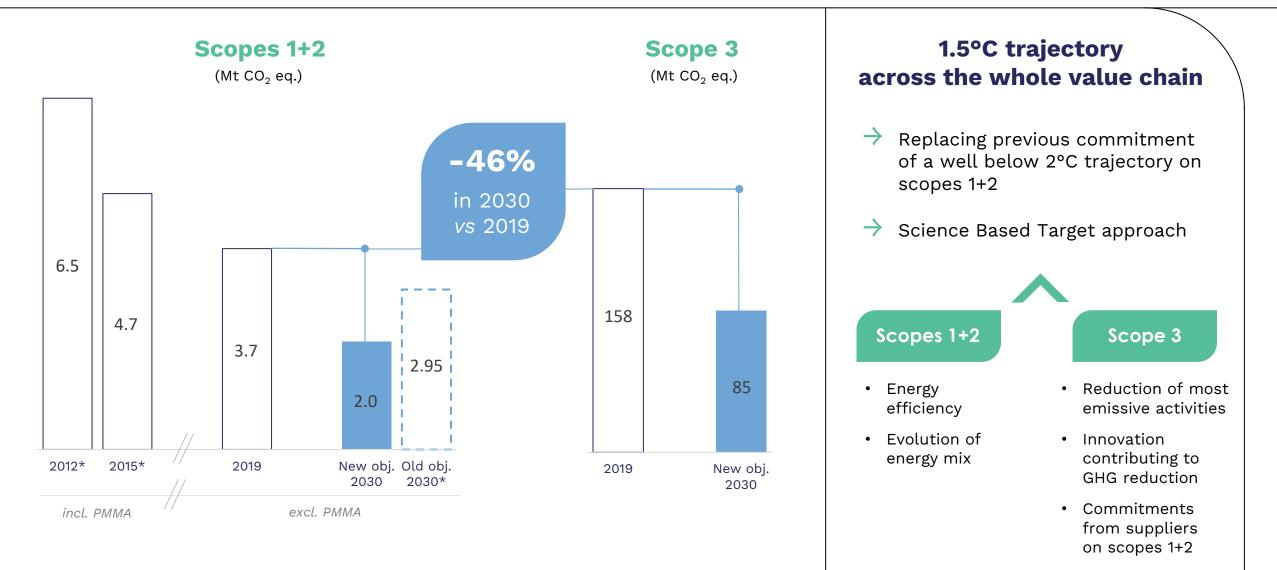
CAC40[®] ESG

Listed in the new Euronext index **since its inception** in March 2021

Ongoing development of our 3 CSR structuring programs



A new, more ambitious climate plan



* Including Ozone Depleting Substances (~0,25 kT in 2015)

Strengthening safety and promoting diversity

Safety

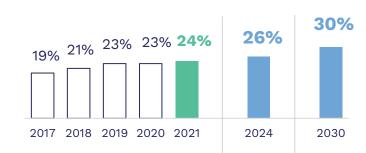
TRIR (Number of accidents per million hours worked)



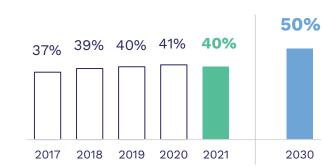
Diversity

in senior management and executive positions

Women



Non-French



→ 113th among the top 800 in Forbes 2022 world's best employers ranking

ightarrow 3rd in its category



in 4 countries

PSER (Process safety events rate per million hours worked)





Q3'22 results and highlights

Extract from "Third-quarter 2022 results and highlights" presentation (10 November 2022)

Q3'22 financial highlights

€2,972m	sales	 → Up 24% vs Q3'21 Growing demand for high value-added solutions in batteries, lightweighti and recycled materials, 3D printing Group's ongoing initiatives to adjust its selling price in the face of raw main and energy cost inflation Volumes globally down, with contrasting trends by region and end-market 	aterials
€495m 16.7%	EBITDA EBITDA margin	 → EBITDA up slightly to €495m, and EBITDA margin at 16.7% → Specialty Materials EBITDA up 8% YoY, driven by Adhesive Solutions and Advanced Materials → Intermediates EBITDA down 18% 	
€260m	adj. net income	→ Representing €3.52 per share	
€2,615m	net debt (incl. hybrid bonds)	 → 1.2x LTM EBITDA → Strong cash flow generation with €434m recurring cash flow 	
ARKEMA CIC Mark	et Solutions Forum 2022		31

Adhesive Solutions (26% of Group sales in Q3'22)

Key figures

in €m	Q3'22	Q3'21	Change	9m'22	9m'21	Change
Sales	757	568	+33.3%	2,206	1,698	+29.9%
EBITDA	90	79	+13.9%	291	247	+17.8%
EBITDA margin	11.9%	13.9%		13.2%	14.5%	
REBIT	69	63	+9.5%	234	199	+17.6%

Q3'22 Sales by Business Line Q3'22 sales development Volumes — -8.6% Prices — +14.8% Currency — +7.9% Scope — +19.2%

Highlights Q3'22

Prices up 14.8%, in a context of high raw materials, energy and logistics cost inflation

\rightarrow Volumes down 8.6%

- Solid in industrial markets in the US, and in Asia
- Slowdown and temporary destocking in construction in Europe, after two years of significant growth

→ €90m EBITDA, up 13.9%

- Improved product mix with more high value-added solutions
- Offset of input cost increases
- Integration of Ashland's adhesives, benefiting from their excellent positioning in the US

\rightarrow EBITDA margin at 11.9%

- Impacted by lower volumes in the European construction market
- Mechanical dilutive effect of price increases
- Benefit from Ashland's adhesives

Industrial Assembly

Advanced Materials (38% of Group sales in Q3'22)

Key figures in €m **Q3'22** 03'21 * 9m'22 9m'21 * Change Change Sales 1,131 837 +35.1% 3,319 2,374 +39.8% EBITDA 237 176 +34.7% 793 502 +58.0% EBITDA margin 21.0% 21.0% 23.9% 21.1% REBIT 167 106 +57.5% 297 +98.3% 589

* Integrates the reclassification of the upstream of PVDF in the High Performance Polymers Business Line (from Intermediates segment).



Q3'22 sales development					
Volumes —— -4.9%					
Prices —— +32.6%					
Currency —— +8.8%					
Scope1.4%					

Highlights Q3'22

\rightarrow Prices up 32.6%

- Consistent across the segment in response to cost inflation
- Favorable product mix thanks to the development of solutions with high technological content

\rightarrow Volumes slightly down 4.9%

- Demand well oriented in areas linked to sustainable megatrends such as batteries, bio-based consumer goods, 3D printing and sports
- Slowdown in Performance Additives in Europe

ightarrow €237m EBITDA, significantly up 34.7%

- Strong growth in High Performance Polymers
- Resilience of Performance Additives despite lower volumes

\rightarrow EBITDA margin at 21.0%

- Consistently above 20%
- Gradual easing of the tightness seen in the first half

Coating Solutions (28% of Group sales in Q3'22)

9m'22

9m'21

Change

Key figures in €m Q3'22 Q3'21 Change Sales 825 742 +11.2%

			Ŭ			Ŭ
Sales	825	742	+11.2%	2,647	2,021	+31.0%
EBITDA	131	168	-22.0%	530	403	+31.5%
EBITDA margin	15.9%	22.6%		20.0%	19.9%	
REBIT	99	138	-28.3%	435	315	+38.1%

Q3'22 Sales by Business Line Q3'22 sales development Volumes — -10.6% Prices — +12.1% Currency — +9.3% Scope — +0.4%

Highlights Q3'22

\rightarrow Prices up 12.1%

- Increases in downstream product lines in response to inflation
- Stable in acrylic monomers, sequentially down

ightarrow Volumes down 10.6%

- Demand still well-oriented in the US
- Slowdown and destocking in Europe, particularly in decorative paints

ightarrow €131m EBITDA, down 22.0%

- Robust level against Q3'21 high comparison base
- Benefit from higher value-added solutions in new energies and 3D printing
- More challenging market conditions in upstream acrylics in Europe

\rightarrow Normalization of EBITDA margin at 15.9%

Coating Resins

Coating Additives

Intermediates (8% of Group sales in Q3'22)

Key figures						
in €m	Q3'22	Q3'21 *	Change	9m'22	9m'21 *	Change
Sales	246	244	+0.8%	839	905	-7.3%
EBITDA	59	72	-18.1%	282	228	+23.7%
EBITDA margin	24.0%	29.5%		33.6%	25.2%	
REBIT	44	58	-24.1%	237	175	+35.4%

* Integrates the reclassification of the upstream of PVDF in the Advanced Materials segment (from Intermediates segment).



Highlights Q3'22

\rightarrow Volumes down 7.0%

• Mechanical effect of refrigerant gas quotas in the US

\rightarrow Prices up 0.4%

- Solid momentum in refrigerant gases, particularly in the US
- Deteriorating market conditions in acrylics in Asia

\rightarrow €59m EBITDA, down 18.1%

- Reduced tightness in upstream acrylics in Asia
- EBITDA margin at 24.0%

Strong cash flow generation

in €million

Reconciliation of EBITDA to net cash flow

	Q3'22	Q3'21	9m'22	9m'21
EBITDA	495	474	1,819	1,310
Current taxes	-76	-60	-294	-177
Cost of debt	-21	-13	-47	-40
Change in working capital and fixed assets payables $^{(1)}$	138	-80	-490	-320
Recurring capital expenditure	-131	-111	-302	-276
Others	29	26	9	37
Recurring cash flow	434	236	695	534
Exceptional capital expenditure	-21	-64	-87	-181
Non-recurring cash flow	-16	-98	-23	18
Free cash flow	397	74	585	371
Impact of portfolio management	-121	-10	-1,628	886
Net cash flow	276	64	-1,043	1,257

1. Excluding non-recurring items and impact of portfolio management

Q3'22 tax rate
 21% of REBIT (excl. exceptional items)

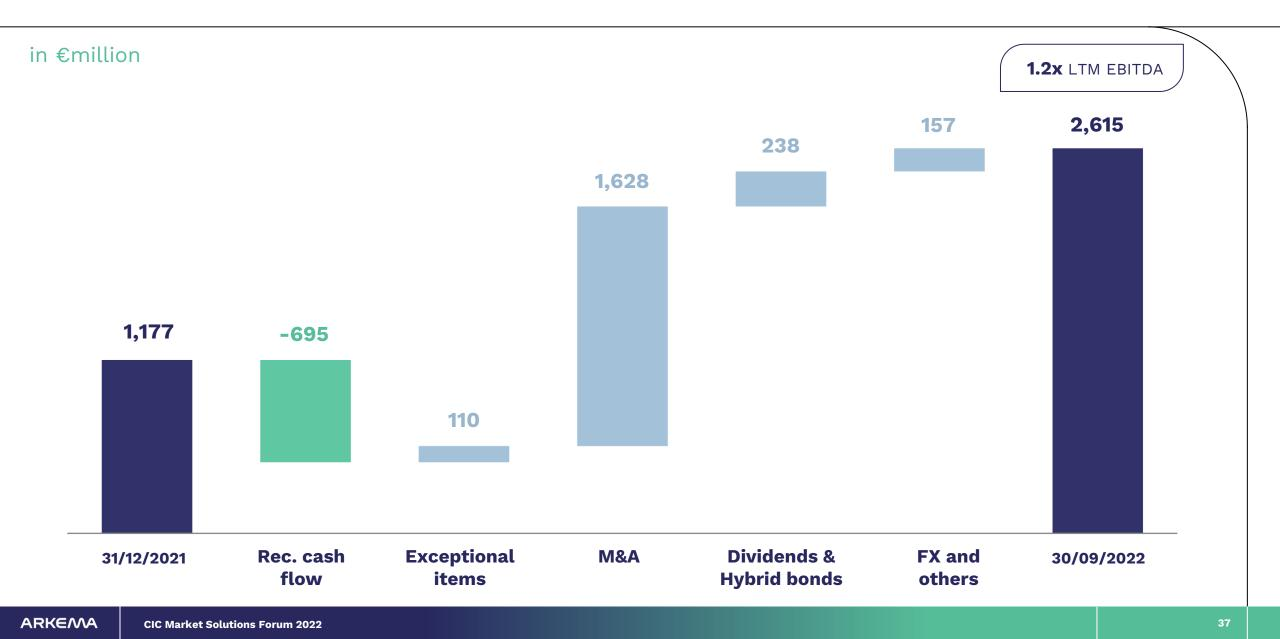
> Working capital

- Active management to adjust to activity level in Q3'22
- **15.5%** of annualized sales at end-September 2022

→ Impact of portfolio management

- Payment of Ashland's performance adhesives acquisition finalized on 28 February 2022
- Proceeds from PMMA disposal in May 2021

Net debt tightly controlled



Outlook

- More challenging and uncertain global operating environment in the second half, marked in particular by the energy crisis in Europe, a slowdown in demand amplified temporarily by some destocking, and elevated inflation.
- The Group will continue to benefit from the strength of its innovation in high performance materials, its balanced geographical presence, the diversity of its end markets and the solidity of its low-debt balance sheet. It will ensure it adapts quickly to the evolution of the economic context, reinforcing its cost-saving initiatives, notably in Europe, and strictly managing its inventories.
- Arkema is confirming its annual target and aims to achieve an EBITDA of €2,100 million in 2022, representing annual EBITDA growth at constant scope of around 20% compared with 2021. Q4'22 EBITDA, which includes the destocking expected at year-end, should be comparable to the pre-Covid level of 2019, but below Q4'21 which benefited from significant restocking.
- Moreover, the Group is reaffirming its confidence in its ability to achieve the ambitious targets it has set for 2024. As of 2023, it will benefit from the start-up of several significant capacity expansions for growing, high value-added products, and will continue to implement its strategic roadmap for sustainable development.

Disclaimer

The information disclosed in this document may contain forward-looking statements with respect to the financial condition, results of operations, business and strategy of Arkema.

In the current context, where the Covid-19 epidemic persists across the world, and where the consequences of the Russian offensive in Ukraine and the economic sanctions against Russia on geopolitical equilibriums and the world economy remain uncertain, the retained assumptions and forward looking statements could ultimately prove inaccurate.

Such statements are based on management's current views and assumptions that could ultimately prove inaccurate and are subject to material risk factors such as among others, changes in raw material prices, currency fluctuations, implementation pace of cost-reduction projects, development of the Russian offensive against Ukraine, developments in the Covid-19 situation, and changes in general economic and business conditions. These risk factors are further developed in the 2021 Universal Registration Document.

Arkema does not assume any liability to update such forward-looking statements whether as a result of any new information or any unexpected event or otherwise.

Further information on factors which could affect Arkema's financial results is provided in the documents filed with the French *Autorité des marchés financiers*.

Financial information since 2005 is extracted from the consolidated financial statements of Arkema. Quarterly financial information is not audited.

The business segment information is presented in accordance with Arkema's internal reporting system used by the management.

The main performance indicators used by the Group are defined in the 2021 Universal Registration Document. As part of the analysis of its results or to define its objectives, the Group uses in particular the following indicators:

EBITDA margin: corresponds to EBITDA as a percentage of sales, EBITDA equaling recurring operating income (REBIT) plus recurring depreciation and amortization of tangible and intangible assets

REBIT margin: corresponds to the recurring operating income (REBIT) as a percentage of sales

Free cash flow: corresponds to cash flow from operations and investments excluding the impact of portfolio management

EBITDA to cash conversion rate: corresponds to the recurring cash flow divided by EBITDA